CSUN Follow-Up Project

College of Social & Behavioral Sciences:

Undergraduate Programs

Bachelors in Political Science

CSUN Follow-Up Groups: Descriptions

<u>Success Stories</u>: Students who entered CSUN in 1995-2005 as Freshmen or Transfers who graduated from CSUN with Bachelor's degrees only.

<u>Problem Children</u>: Students who entered CSUN in 1995-2005 as Freshmen or Transfers who dropped out of CSUN and did *not* complete degrees elsewhere.

<u>Stars</u>: Students who entered CSUN in 1995-2005 as Freshmen or Transfers, completed Bachelor's degrees at CSUN *or* elsewhere, *and* completed a Graduate degree elsewhere.

<u>Other People's Children</u>: Students who entered CSUN in 1995-2005 as Freshmen or Transfers, left CSUN before completing a degree, and earned Bachelor's degrees elsewhere.

<u>Notes</u>

- 1. Earnings are adjusted to 2012 Dollars.
- 2. Earnings are reported for California workers whose earnings are covered by Unemployment Insurance at 2, 5 and 10 years after education exit.
- 3. Individuals are included in each time period if they have *no more than* two (2) consecutive quarters without earnings in that time period.

Social & Behavioral Sciences Bachelors in Political Science					
		2 years after education exit			
Path	Average	Median	Number of students found	Potential number of students to find	Percentage of students found
Success Stories	\$37,003	\$34,031	471	803	59%
Problem Children	\$30,524	\$26,830	125	218	57%
Stars	\$51,353	\$50,463	58	106	55%
Other People's Children	\$41,403	\$31,152	18	29	62%
		5 years a	after educa	tion exit	
Path	Average	Median	Number of students found	Potential number of students to find	Percentage of students found

		10 years	after educ	ation exit	
Path	Average	Median	Number of students found	Potential number of students to find	Percentage of students found
Success Stories	\$61,898	\$58,296	129	238	54%
Problem Children	\$46,299	\$38,518	26	50	52%
Stars	\$41,351	\$13,452	7	13	54%
Other People's Children		Too little or no information.			

\$46,267

\$34,628

\$71,015

\$55,301

381

103

31

10

668

193

62

18

\$48,238

\$37,504

\$67,117

\$53,107

Success Stories

Stars

Problem Children

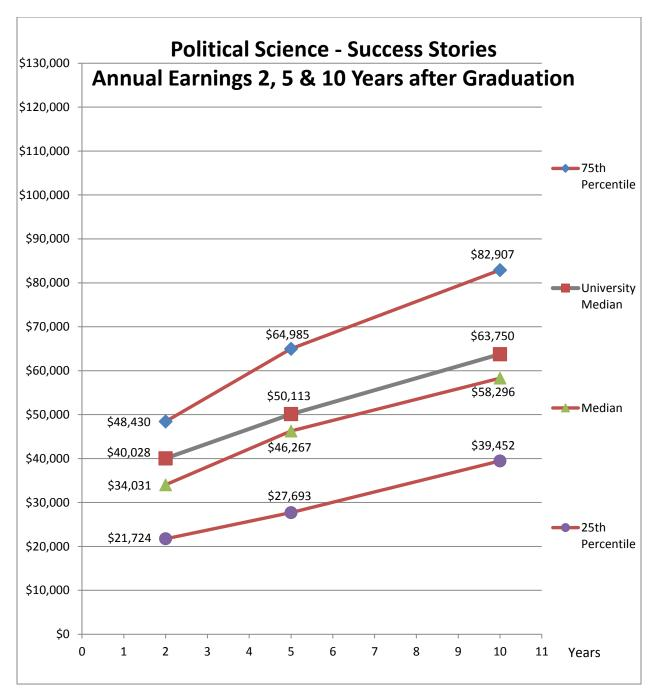
Other People's Children

57%

53%

50%

56%

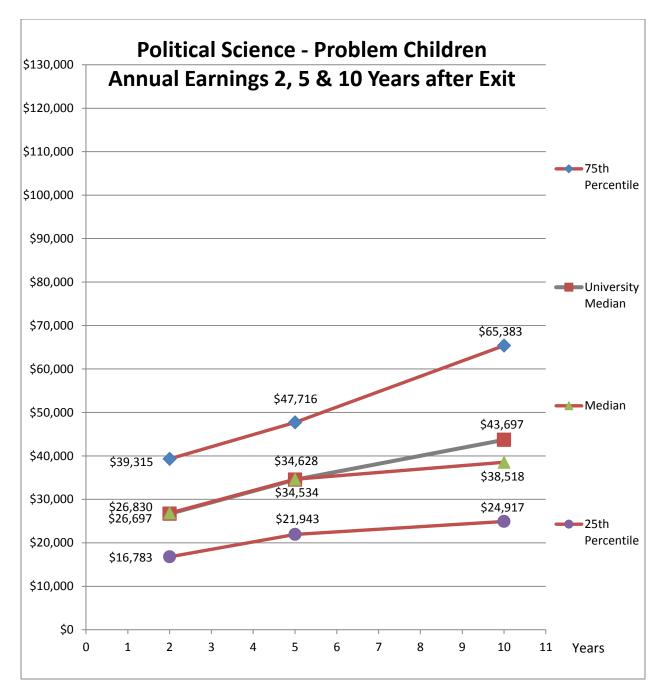


Year 2	Year 5	Year 10
Number found = 471/803	Number found = 381/668	Number found = 129/238
Percentage found = 59%	Percentage found = 57%	Percentage found = 54%

2. Success Stories: Students who entered CSUN in 1995-2005 as Freshmen or Transfers who graduated from CSUN with Bachelor's degrees only.

3. Earnings are reported for California workers whose earnings are covered by Unemployment Insurance at 2, 5 and 10 years after education exit.

4. Individuals are included in each time period if they have no more than two (2) consecutive quarters without earnings in that time period.

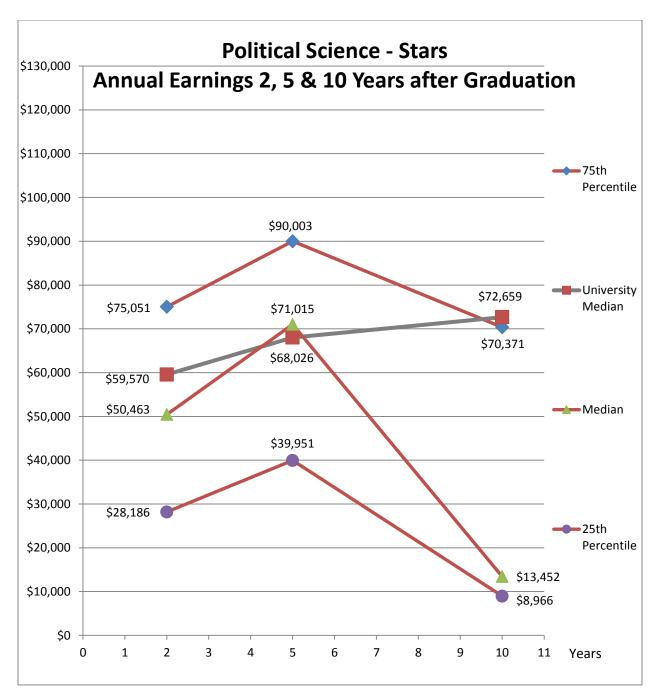


Year 2	Year 5	Year 10
Number found = 125/218	Number found = 103/193	Number found = 26/50
Percentage found = 57%	Percentage found = 53%	Percentage found = 52%

2. Problem Children: Students who entered CSUN in 1995-2005 as Freshmen or Transfers who dropped out of CSUN and did not complete degrees elsewhere.

3. Earnings are reported for California workers whose earnings are covered by Unemployment Insurance at 2, 5 and 10 years after education exit.

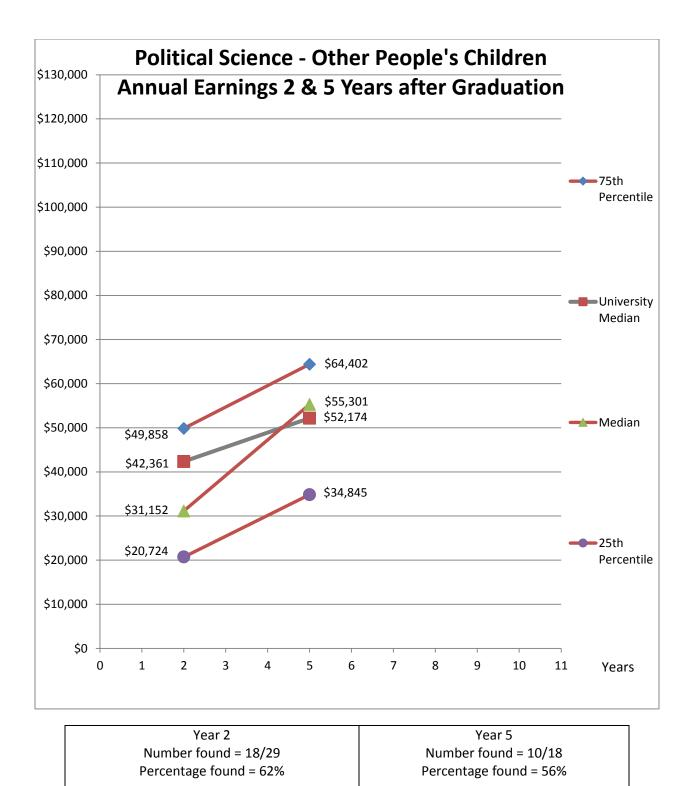
4. Individuals are included in each time period if they have no more than two (2) consecutive quarters without earnings in that time period.



Year 2	Year 5	Year 10
Number found = 58/106	Number found = 31/62	Number found = 7/13
Percentage found = 55%	Percentage found = 50%	Percentage found = 54%

2. Stars: Students who entered CSUN in 1995-2005 as Freshmen or Transfers, completed Bachelor's degrees at CSUN or elsewhere, and completed a Graduate degree elsewhere.

- 3. Earnings are reported for California workers whose earnings are covered by Unemployment Insurance at 2, 5 and 10 years after education exit.
- 4. Individuals are included in each time period if they have no more than two (2) consecutive quarters without earnings in that time period.



2. Other People's Children: Students who entered CSUN in 1995-2005 as Freshmen or Transfers, left CSUN before completing a degree, and earned Bachelor's degrees elsewhere.

3. Earnings are reported for California workers whose earnings are covered by Unemployment Insurance at 2, 5 and 10 years after education exit.

4. Individuals are included in each time period if they have no more than two (2) consecutive quarters without earnings in that time period.